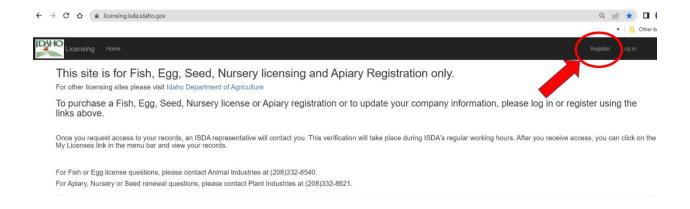
Table of Contents

1.)	Creating a New Business in ISDA Nursery and	l Florist
S	ystem	page 2
2.)	Renewing a License for an existing business of	or Activating
a	new license	page 6
3.)	Creating an Invoice	page 8
4.)	Payment Options	page 9
5.)	Paper and Mail Method	page 10

1.) <u>Creating a New Business</u>

From the website: https://licensing.isda.idaho.gov/

Click on Register



Create A New Account



Confirm Email Address

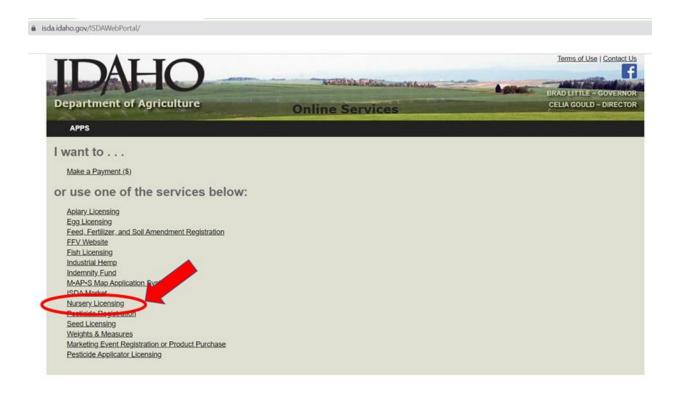
A confirmation email has been sent to the address you entered. Click the link to verify your email address.

Didn't get an email? Please click here to resend.

✓ Email Verified

Your email address has been verified. You may now login to your account. *> Sign In

ONLINE SERVICES – ACCOUNT SETUP

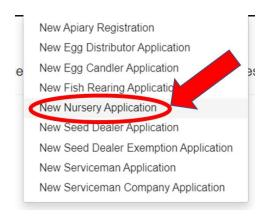


NEW LICENSE APPLICANTS

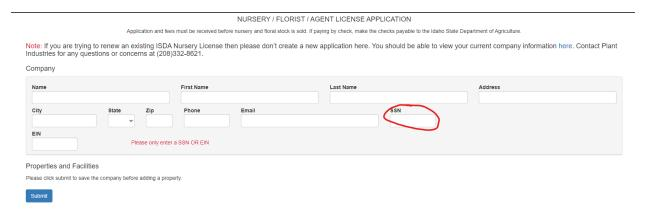
Click pulldown for Forms & Applications



Select New Nursery Application



Input **Company** Information. *Include an EIN or Social Security number here*. An EIN or SSN will be necessary to edit your address, phone number, email, or company contact in the future. The address here will be your *Mailing Address*.



When all company information has been input, click



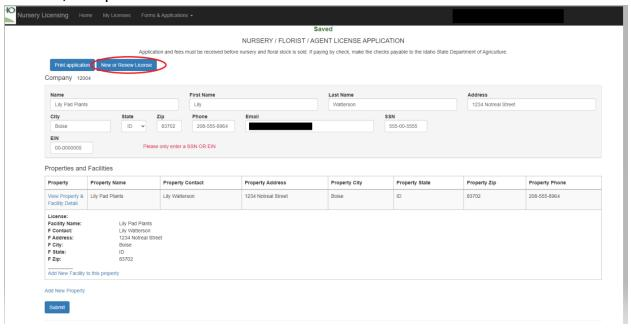
.

Input Properties and Facilities Information. Click



2.) Renewing a License or Activating a New License

Check that all information is correct and current, including email, mailing address, and phone number.



Click

New or Renew License

Select **Regular** (whole year) or **Temporary** (per Title 22 Ch 23 Law) License, then click **Take me to Invoice.**

ing Home My Licenses Forms & Applications →

Select licenses to purchase

Property Name	Property Contact	Property Address	Pro
Lily Pad Plants	Lily Watterson	1234 Notreal Street	Bois

Pay Fees or: ■ Regular License Payment ■ Agent License Payment ■ Temporary License Payment

License:

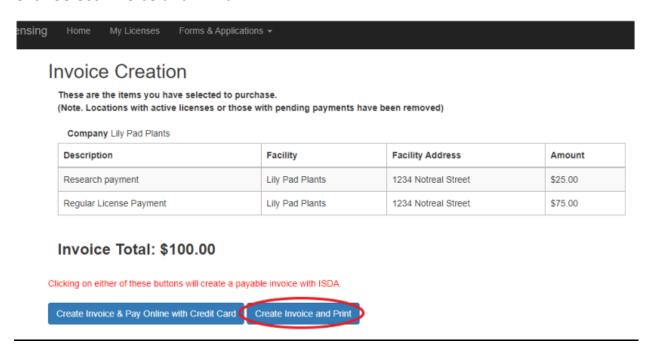
Fac Contact: Lily Watterson
Fac Address: 1234 Notreal Street

Fac City: Boise
Fac State: ID
Fac Zip: 83702

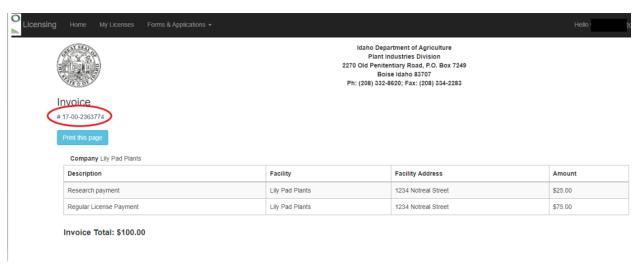
Take me to Invoice

3.) Generating an Invoice

Click Select Invoice and Print



Print the page or note your invoice number, including dashes!



Now you can choose your method of payment, below:

4.) Payment Options

You can pay an invoice online at: https://onlinepay.isda.idaho.gov/. Select 'Quick Pay' and input the invoice number, including the dashes.

Online Payment Convenience Fees

- · Credit or debit cards: A credit card processing fee of 3 percent of the purchase price will be charged. This is the same fee charged when using a credit or debit card for purchases made at private businesses.
- Electronic or "E-Check": A flat fee of \$2.50 fee is charged for processing e-checks.

These convenience fees are paid to the state's private web portal provider – Access Idaho – as authorized in Title 49, Chapter 2 of Idaho Code.

Other Payment Options – include invoice number.

- Check by mail. Payable to ISDA. Mailing address: P.O. Box 7249, Boise, ID 83707.
- Pay in person by check or cash at ISDA Boise address: 2270 Old Penitentiary Rd., Boise, ID 83712. We cannot process credit cards in the office or over the phone.

Please reach out with any questions to (208)332-8620.

5.) Paper and Mail Method

If you prefer, you may instead submit a <u>Nursery Application Form</u> and return the form with the applicable \$100.00 license fee in the mail. ISDA will setup the account for you and issue the license once payment has processed. ISDA Boise address: 2270 Old Penitentiary Rd., Boise, ID 83712. We cannot process credit cards in the office or over the phone.

Please reach out with any questions to (208)332-8620.